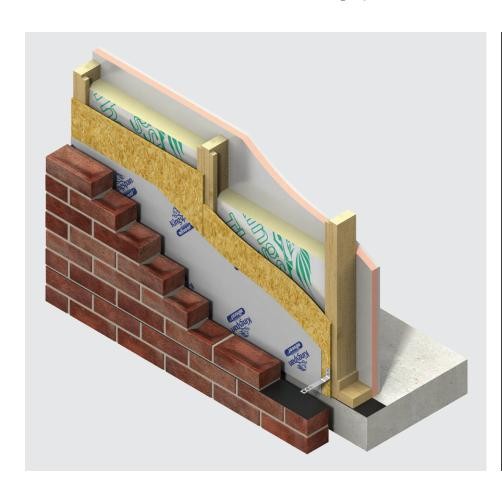


Thermawall TW55

Insulation for timber and steel framing systems



- High performance rigid thermoset insulation - thermal conductivity 0.022 W/mK
- Can be used between studs or as an insulating sheathing
- Suitable for use with timber frame and steel frame wall constructions
- Unaffected by air infiltration
- Resistant to the passage of water vapour
- Easy to handle and install
- Ideal for new build or refurbishment
- Ideal for Modern Methods of Construction (MMC)
- Non-deleterious material
- Manufactured with a blowing agent that has zero ODP and low GWP





Assumptions

The U-values in the tables that follow have been calculated using the method detailed in BS EN ISO 6946: 2017 (Building components and building elements. Thermal resistance and thermal transmittance. Calculation methods), and using the conventions set out in BR 443 (Conventions for U-value calculations). They are valid for the constructions shown in the details immediately above each table.

Unless otherwise stated both the timber and steel frame U-values quoted are based on an internal construction comprising a 3 mm plaster skim on 15 mm plasterboard. The external finishes are as specified in the examples themselves.

NB When calculating U-values to BS EN ISO 6946: 2017, the type of mechanical fixing used may change the thickness of insulation required. The effect of fixings for Kingspan Kooltherm® K118 Insulated Plasterboard has been ignored in these calculations, as the insulation layer penetrated is not the main insulation layer. For the purposes of timber frame calculations which feature insulating sheathing, the use of stainless steel fasteners of cross sectional area 7.45 mm² has been assumed at a density of 4.4 per m². For steel frame calculations featuring insulating sheathing, the use of carbon steel fasteners of cross sectional area 14.8 mm² has been assumed at a density of 4.5 per m².

NB For calculations which feature insulation between timber frame studs / timber battens, a 15% bridging factor has been assumed. The thermal conductivity of the timber has been assumed to be 0.12 W/mK.

NB Calculations assume that the use of a foil faced breathable membrane yields an airspace thermal resistance of 0.54 m²K/W. Calculations assume that a 4 mm foil faced bubble breathable membrane yields a combined product and airspace thermal resistance of 0.79 m²K/W.

NB For the purposes of these calculations the standard of workmanship has been assumed good, and therefore the correction factor for air gaps has been ignored.

NB The figures quoted are for guidance only. A detailed U-value calculation and a condensation risk analysis should be completed for each project.

NB If your construction is different from those specified, and / or to gain a comprehensive U-value calculation along with a condensation risk analysis of your project, please consult the Kingspan Insulation Technical Service Department for assistance (see rear cover).

NB There are potential restrictions placed upon this product which vary dependant on building type, height, construction and location. For guidance regarding the routes to compliance for meeting the fire safety requirements of the Building Regulations / Standards, refer to the relevant links to Government websites at www.kingspaninsulation.co.uk/fireregulations.

U-value table key

Further information on the applicable notional and area weighted average limiting U-values is available in the relevant geographical documentation:

- Approved Documents L to the Building Regulations for England;
- Approved Documents L to the Building Regulations for Wales:
- Technical Handbooks Section 6 to the Building Standards for Scotland; and
- Technical Booklets F1 & F2 to the Building Regulations for Northern Ireland.

Reburbishment - internal dry lining

Insulation between, and insulated plasterboard fixed to timber framework on solid brick wall

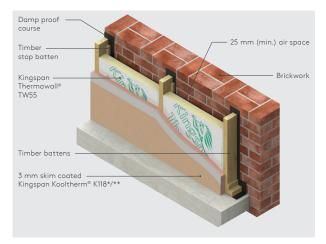


Figure 1

rigare r				
U-values (W/m²K) for various thicknesses of insulation, timber depths, and brickwork thicknesses				
Thickness of Kingspan Thermawall® TW55 between timbers	Product thickness of Kingspan Kooltherm® K118*** fixed to	Brick thick (m	iness	
(mm)	timbers (mm)	102.5	215	
	75 mm deep timbers			
50	37.5	0.26	0.25	
50	42.5	0.25	0.24	
50	52.5	0.23	0.22	
50	57.5	0.21	0.21	
50	62.5	0.20 0.20		
	100 mm deep tim			
75	0*	0.33	0.31	
75	37.5	0.22	0.21	
75	42.5	0.21	0.20	
75	52.5	0.19	0.18	
75	57.5	0.18	0.17	
75	62.5	0.17	0.16	
75	72.5	0.16	0.16	
75	82.5	0.15	0.15	

- * Calculations which feature insulation between studwork only, assume the use of 15 mm plasterboard and a polythene sheet vapour control layer in order to minimise the risk of condensation (see 'Design Considerations - Water Vapour Control').
- ** Kingspan Kooltherm® K118 contains an integral vapour control layer in order to minimise the risk of condensation (see 'Design Considerations - Water Vapour Control').
- *** Product thicknesses = insulant thickness + 12.5 mm plasterboard.
- NB Refer to local distributor or Kingspan Insulation price list for current stock and non-stock sizes.

Timber frame wall with 102.5 mm brickwork outer leaf

Insulation between timber frame studs with Kingspan Kooltherm® K118 fixed internally

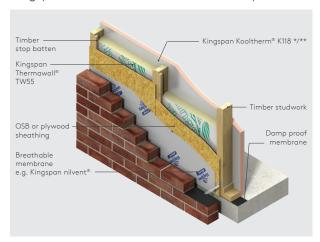


Figure 2

U-values (W/m²K) for various thicknesses of insulation, stud depths, and breather membranes				
Thickness of Kingspan	Product thickness		reathable nbrane typ	oe
Thermawall® TW55 between studs (mm)	of Kingspan Kooltherm® K118*** inside studs (mm)	Standard	Foil faced	Foil faced bubble
89 mm deep timber studs				
30	0	0.45	0.39	0.36
40	0	0.41	0.35	0.33
50	0	0.37	0.32	0.30
60	0	0.34	0.30	0.28
70	0	0.32	0.28	0.26
70	37.5	0.22	0.20	0.19
70	42.5	0.20	0.19	0.18
70	52.5	0.18	0.17	0.17
70	57.5	0.18	0.16	0.16
70	62.5	0.17	0.16	0.15
70	72.5	0.16	0.15	0.15

U-values (W/m²K) for various thicknesses of insulation, stud depths, and breather membranes				
Thickness of Kingspan Thermawall®	Product thickness of Kingspan Kooltherm® K118*** inside studs (mm)		reathable nbrane typ	pe
TW55 between studs (mm)		Standard	Foil faced	Foil faced bubble
	140 mm deep tir	nber studs		
30	0	0.43	0.37	0.35
40	0	0.38	0.33	0.31
50	0	0.35	0.30	0.29
60	0	0.32	0.28	0.27
70	0	0.29	0.26	0.25
75	0	0.28	0.25	0.24
80	0	0.27	0.24	0.23
90	0	0.26	0.23	0.22
100	0	0.24	0.22	0.21
110	0	0.23	0.21	0.20
120	0	0.22	0.20	0.19
120	37.5	0.16	0.15	0.15
120	42.5	0.16	0.15	0.14
120	52.5	0.14	0.14	0.13
120	57.5	0.14	0.13	0.13
120	62.5	0.13	0.13	0.12

- Calculations which feature insulation between studwork only, assume the use of 15 mm plasterboard and a polythene sheet vapour control layer in order to minimise the risk of condensation (see 'Design Considerations - Water Vapour Control').
- ** Kingspan Kooltherm® K118 contains an integral vapour control layer (see 'Design Considerations Water Vapour Control').
- *** Product thicknesses = insulant thickness + 12.5 mm plasterboard.
- NB Some values may have been omitted from the table because they do not meet the most common minimum requirements.
- NB Refer to local distributor or Kingspan Insulation price list for current stock and non-stock sizes.

Insulation between timber frame studs and insulated sheathing

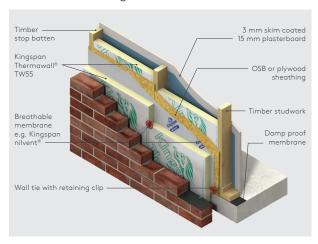


Figure 3

U-values for various thicknesses of insulation and stud depths		
Thickness of Kingspan Thermawall® TW55 (mm)	U-values (W/m²K)	
89 mm deep	timber studs	
20 + 20	0.30	
25 + 25	0.27	
30 + 30	0.24	
40 + 40	0.21	
50 + 50	0.18	
60 + 60	0.16	
70 + 70	0.14	
140 mm deep	timber studs	
20 + 20	0.29	
25 + 25	0.26	
30 + 30	0.24	
40 + 40	0.20	
50 + 50	0.18	
60 + 60	0.15	
70 + 70	0.14	

NB Refer to local distributor or Kingspan Insulation price list for current stock and non-stock sizes.

Timber frame wall with 10 mm polymer rendered 100 mm dense blockwork outer leaf*

Insulation between timber frame studs with Kingspan Kooltherm® K118 fixed internally

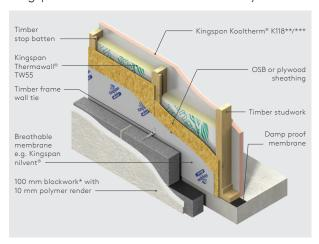


Figure 4

U-values (W/m²K) for various thicknesses of insulation, stud depths, and breather membranes				
Thickness of Kingspan Thermawall®	Product thickness		reathable nbrane typ	oe
TW55 between studs (mm)	of Kingspan Kooltherm® K118*** inside studs (mm)	Standard	Foil faced	Foil faced bubble
89 mm deep timber studs				
30	0	0.44	0.40	0.35
40	0	0.40	0.36	0.32
50	0	0.36	0.32	0.30
60	0	0.33	0.29	0.28
70	0	0.31	0.28	0.26
70	37.5	0.22	0.20	0.19
70	42.5	0.20	0.19	0.18
70	52.5	0.18	0.17	0.16
70	57.5	0.17	0.16	0.16
70	62.5	0.17	0.16	0.15
70	72.5	0.15	0.14	0.14

*	'm²K) for various t depths, and brea			ion,
Thickness of Kingspan Thermawall®	Product thickness of Kingspan Kooltherm® K118*** inside studs (mm)		reathable nbrane typ	oe
TW55 between studs (mm)		Standard	Foil faced	Foil faced bubble
	140 mm deep tir	nber studs		
30	0	0.43	0.40	0.34
40	0	0.38	0.33	0.31
50	0	0.34	0.30	0.28
60	0	0.31	0.28	0.26
70	0	0.29	0.26	0.24
75	0	0.28	0.25	0.23
80	0	0.27	0.24	0.23
90	0	0.25	0.23	0.22
100	0	0.24	0.22	0.20
110	0	0.23	0.21	0.19
120	0	0.22	0.20	0.18
120	37.5	0.17	0.15	0.15
120	42.5	0.16	0.15	0.14
120	52.5	0.14	0.13	0.13
120	57.5	0.14	0.13	0.13
120	62.5	0.13	0.13	0.12

- * Calculations assume dense block of λ-value 1.13 W/mK.
- ** Calculations which feature insulation between studwork only, assume the use of 15 mm plasterboard and a polythene sheet vapour control layer in order to minimise the risk of condensation (see 'Design Considerations - Water Vapour Control').
- *** Kingspan Kooltherm® K118 contains an integral vapour control layer (see 'Design Considerations Water Vapour Control').
- **** Product thicknesses = insulant thickness + 12.5 mm plasterboard.
- NB Some values may have been omitted from the table because they do not meet the most common minimum requirements.
- NB Refer to local distributor or Kingspan Insulation price list for current stock and

Insulation between timber frame studs and insulated sheathing

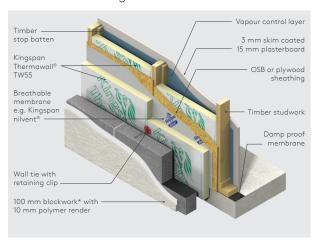


Figure 5

U-values for various thicknesses of insulation and stud depths		
Thickness of Kingspan Thermawall® TW55 (mm)	U-values (W/m²K)	
89 mm deep	timber studs	
20 + 20	0.30	
25 + 25	0.27	
30 + 30	0.24	
40 + 40	0.20	
50 + 50	0.18	
60 + 60	0.16	
70 + 70	0.14	
140 mm deep tin	nber frame studs	
20 + 20	0.29	
25 + 25	0.26	
30 + 30	0.24	
40 + 40	0.20	
50 + 50	0.17	
60 + 60	0.15	
70 + 70	0.14	

^{*} Calculations assume Dense Block of λ -value 1.13 W/mK.

NB Refer to local distributor or Kingspan Insulation price list for current stock and non-stock sizes.

Insulated sheathing

Insulated sheathing on steel frame

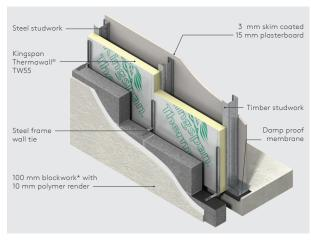


Figure 6

U-values (W/m²K) for various thicknesses of insulation, stud depths, and external masonry types			
Thickness	External masonry		
of Kingspan Thermawall® TW55 (mm)	102.5 mm brickwork	Rendered 100 mm medium dense block*	
100 mm	deep steel frame at	600 centres	
25	-	0.35	
30	0.34	0.33	
40	0.30	0.28	
50	0.26	0.25	
60	0.23	0.23	
70	0.21	0.20	
75	0.20	0.20	
80	0.19	0.19	
90	0.18	0.17	
100	0.16	0.16	
110	0.15	0.15	
120	0.15	0.14	
125	0.14	0.14	

U-values (W/m²K) for various thicknesses of insulation, stud depths, and external masonry types			
Thickness	External masonry		
of Kingspan Thermawall® TW55 (mm)	102.5 mm brickwork	Rendered 100 mm medium dense block*	
150 mm	deep steel frame at	600 centres	
25	-	0.35	
30	0.34	0.32	
40	0.29	0.28	
50	0.26	0.25	
60	0.23	0.22	
70	0.21	0.20	
75	0.20	0.19	
80	0.19	0.19	
90	0.18	0.17	
100	0.16	0.16	
110	0.15	0.15	
120	0.15	0.14	
125	0.14	0.14	

^{*} Calculations assume medium dense block of λ -value 0.51 W/mK, with 10 mm polymer render.

NB Some values may have been omitted from the table because they do not meet the most common minimum requirements.

NB Refer to local distributor or Kingspan Insulation price list for current stock and non-stock sizes.

Insulated sheathing on timber frame

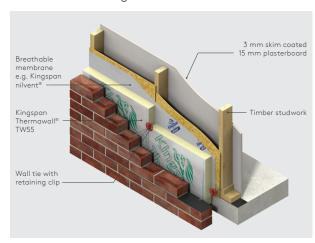


Figure 7

U-values (W/m²K) for various thicknesses of insulation, stud depths, and external masonry types			
Thickness	External masonry		
of Kingspan Thermawall® TW55 (mm)	102.5 mm brickwork	Rendered 100 mm medium dense block*	
89 mm deep timber studs			
30	-	0.35	
40	0.31	0.30	
50	0.27	0.26	
60	0.24	0.23	
70	0.22	0.21	
75	0.21	0.20	
80	0.20	0.19	
90	0.18	0.18	
100	0.17	0.16	
110	0.16	0.15	
120	0.15	0.14	

U-values (W/m²K) for various thicknesses of insulation, stud depths, and external masonry types				
Thickness	External masonry			
of Kingspan Thermawall® TW55 (mm)	102.5 mm brickwork	Rendered 100 mm medium dense block*		
1.	140 mm deep timber studs			
30	-	0.34		
40	0.31	0.30		
50	0.27	0.26		
60	0.24	0.23		
70	0.22	0.21		
75	0.21	0.20		
80	0.20	0.19		
90	0.18	0.18		
100	0.17	0.16		
110	0.16	0.15		
120	0.15	0.14		

 $^{^{\}star}$ $\,$ Calculations assume medium dense block of $\lambda\text{-value}$ 0.51 W/mK, with 10 mm polymer render.

NB Some values may have been omitted from the table because they do not meet the most common minimum requirements.

NB Refer to local distributor or Kingspan Insulation price list for current stock and

Design considerations

Heat loss and linear thermal bridging

Basic principles

When insulation is installed between a timber or steel frame, the effect of repeating thermal bridges (frame, studwork or noggins) that bridge the insulation layer with poorer conductivity materials, must be considered. For a typical timber frame wall, this can represent up to or over 15% of the internal surface area of the building, which will significantly affect the overall U-value. The effect of this bridging can be reduced or avoided by installing an additional layer of insulation either to the internal side of the frame, or sheathing the construction on the cold side.

Linear thermal bridging describes the additional heat losses or gains that occur at junctions between elements e.g. where a timber framed wall meets the ground or intermediate floor, or at junctions around openings in the building fabric where the thermal insulation layer is discontinuous e.g. sills, jambs and lintels.

Interruptions within the insulation layer by materials with poorer insulating properties can result in a thermal bridge, which in turn can lead to problems of internal surface condensation and mould growth, especially if there is a drop in surface temperature.

The heat flow at these junctions and opening locations, over and above that through the adjoining plane elements, is the linear thermal transmittance of the thermal bridge: measured in W/mK; referred to as a 'psi-value'; and expressed as a ' ψ -value'.

The lower the ψ -value, the better the performance. ψ -values are taken into account in the calculation methodologies e.g. the Standard Assessment Procedure (SAP) that are used to assess the operational CO_2 emissions and, where applicable, the fabric energy efficiency of buildings, primary energy or delivered energy rates.

 $\psi\text{-}\text{values}$ can comprise either, or a combination of, calculated and assumed values.

Approved details can uplift performance to provide a clear starting point towards achieving compliance, but can be limited in scope and applicability. The greatest opportunity for mitigating the impact of linear thermal bridges can come from following accurately 'modelled' details that take into account the following design considerations.

Reducing linear thermal bridging

Detailing at junctions to minimise the effects of thermal bridging and the associated risk of condensation or mould growth is important and there are some simple design considerations that can be adopted to help mitigate the risks and to reduce heat losses.

- Care is required to ensure continuation of insulation wherever possible for best thermal performance. Where this is not possible, insulation layers should be overlapped and, ideally, insulation material introduced between.
- The best approach to minimise cold bridging from junctions is to sheath the frame construction and junctions externally with Kingspan Thermawall® TW55.
- An internal lining of insulation on the warm side of the construction, such as Kingspan Kooltherm® K118 Insulated Plasterboard, can also help to reduce heat losses; alternatively, localised losses can be minimised using a thin insulation layer behind the internal wall lining adjacent to the soleplate.
- Prevention of thermal bridging should be considered when designing sills, jambs and lintels.
- Heat-loss from junctions around window or door openings can be further reduced by insulating the reveal. The key factor is the thermal resistance (R-value) of the insulation layer. Reveals should be designed to accommodate a minimal thickness of Kingspan Kooltherm® K118.
- The application of internal insulation above and below an intermediate or separating floor reduces the overall heat loss through the wall, but can increase the losses through the junction; to reduce this heat loss, a minimum thickness of 150 mm of insulation should be included within the intermediate / separating floor void adjacent to the rim-board. The intermediate or separating floor junction heat-losses can also be addressed through insulated sheathing with Kingspan Thermawall® TW55 on the cold side of the frame.
- In order to minimise cold bridging at the edge of ground floors, the distance between the top surface of the floor insulation or perimeter insulation upstand, and the bottom of the wall insulation must be a minimum of 150 mm. The further appropriate wall insulation extends past the floor insulation, the better the thermal performance of the junction between the wall and the floor.
- For junctions between the external walls and roof constructions, continuity and overlap of insulation layers is the key to minimising heat losses from the junctions.

 Refer to Kingspan Kooltherm® K107 Pitched Roof Board literature for further design considerations.

For further advice on details to reduce linear thermal bridging please contact the Kingspan Insulation Technical Service Department (see rear cover for details).

Design considerations

Environmental impact & responsible sourcing

Environmental Product Declaration

An Environmental Product Declaration (EPD), certified by BRE Global to the BRE Environmental Profiles 2013 Product Category Rules for Type III environmental product declaration of construction products to BS EN 15804: 2012 + A1: 2013, has been created for Kingspan Thermawall® TW55 produced at Kingspan Insulation's Pembridge (Herefordshire) and Selby (North Yorkshire) manufacturing facilities.

Responsible sourcing

Kingspan Thermawall® TW55 produced at Kingspan Insulation's Pembridge, Herefordshire manufacturing facility is certified to BES 6001 (Framework Standard for the Responsible Sourcing of Construction Products) 'Very Good'.



Kingspan Thermawall® TW55 is manufactured under a management system certified to ISO 14001: 2015.

NB The above information is correct at the time of writing. Please confirm at the point of need by visiting the Kingspan Insulation website (see rear cover), from which copies of Kingspan Insulation's certificates can be obtained.

Sustainability & responsibility

Kingspan Insulation has a long-term commitment to sustainability and responsibility: as a manufacturer and supplier of insulation products; as an employer; as a substantial landholder; and as a key member of its neighbouring communities.

A report covering the sustainability and responsibility of Kingspan Insulation Ltd's British operations at its Pembridge, Herefordshire and Selby, North Yorkshire manufacturing facilities is available at

www.kingspaninsulation.co.uk/ sustainabilityandresponsibility.

Specification clause

Kingspan Thermawall® TW55 should be described in specifications as:-

The stud wall insulation shall be Kingspan Thermawall® TW55 ____ mm thick: comprising a high performance fibre-free rigid thermoset insulation core faced on both sides with a low emissivity composite foil facing. The product shall be manufactured: with a blowing agent that has zero Ozone Depletion Potential (ODP) and low Global Warming Potential (GWP); in accordance with the requirements of BS EN 13165: 2012 + A2: 2016; under a management system certified to ISO 9001: 2015, ISO 14001: 2015, ISO 45001: 2018 and ISO 50001: 2018; by Kingspan Insulation Limited; and installed in accordance with the instructions issued by them.

Product classifications

Uniclass UK

Pr_25_31_28_65 Polyisocyanurate (PIR) foam insulation Pr_25_71_63_66 Polyisocyanurate (PIR) foam boards Pr_80_77_76_65 Polyisocyanurate (PIR) insulation

CAWS

 $F30\ 155,\ K11\ 495,\ P10\ 140$ and $P10\ 190$ (Standard and Intermediate)

F30 12, P10 15 and P10 40 (Minor Works)

Details also available at source.thenbs.com.

Building Information Modelling (BIM)

Kingspan Insulation's BIM objects can be downloaded in Revit and in IFC formats. For more information please visit www.kingspaninsulation.co.uk/bim.

Water vapour control / condensation

Consideration should be given to the risk of condensation, when designing thermal elements.

Condensation can be controlled, in constructions containing Kingspan Thermawall® TW55, by ensuring there is a layer of high vapour resistance on the warm side of the insulation layer. If required, the vapour resistance of the wall lining can be increased by the use of a vapour check plasterboard*, the use of Kingspan Kooltherm® K118, which contains an integral vapour control layer*, the use of a layer of polythene sheeting*, or by the application of two coats of Gyproc Drywall Sealer.

* With appropriate detailing at joints, penetrations and wall perimeters.

A condensation risk analysis should be carried out following the procedures set out in BS 5250: 2021 (Management of moisture in buildings). The Kingspan Insulation Technical Service Department (see rear cover) can provide this service.

Fire stop & cavity barrier strategy

Current guidance to the Building Regulations should be considered with regard to the performance requirements for, and the provision of fire stops and cavity barriers. For specialist advice, including configuration and installation, refer to:

Kingspan Technical Insulation Ltd www.kingspanpassivefireprotection.co.uk + 44 (0) 1524 388 898

Reference should also be made to 'Structural Timber Buildings Fire Safety in Use Guidance Volume 2 - Cavity Barriers and Fire Stopping' by the Structural Timber Association.

Lightning protection

Building designers should give consideration to the requirements of BS EN 62305-1: 2011 (Protection against lightning).

Sitework

Introduction

- Installation advice, for different applications of Kingspan Thermawall® TW55, is listed below. Where constructions include a combination of applications, e.g. 'Insulation Between Timber Frame Studs and Insulated Sheathing', refer to both relevant sections. Regardless of whether insulation is being installed between and outside, or between and inside timber studs, the two layers should always be fixed so that there are no air spaces between them in construction.
- Kingspan Thermawall® TW55 features a foil on both sides and therefore can be installed with either side facing outwards
- There are potential restrictions placed upon this product which vary dependant on building type, height, construction and location in Great Britain. For guidance regarding the routes to compliance for meeting the fire safety requirements of the Building Regulations / Standards in Great Britain, refer to the relevant links to Government websites at
 - www.kingspaninsulation.co.uk/fireregulations

External masonry

Timber frame wall with insulation between studs

- If insulation boards are to be fitted so that they are flush with the inside surface of the timber studs, nail treated softwood battens to the side of the studs, to provide a 'stop' to prevent the insulation boards from moving within the stud cavity.
- This 'stop' should be positioned to allow the insulation boards to finish flush with the inside surface of the studs.
- Insulation boards may be temporarily held to the 'stop' battens with large headed clout nails.
- The boards will be further restrained by the plasterboard / insulated plasterboard lining, fixed to the inside face of the studs.
- To avoid air leakage, any penetrations through the insulation (electrical sockets, plumbing and wiring etc) should be sealed with flexible sealant or equivalent, or a combination of flexible polyurethane foam and flexible sealant or equivalent.
- Any remaining gaps between boards / sheets of insulation should be filled with flexible sealant or equivalent, or a combination of flexible polyurethane foam and flexible sealant or equivalent.
- If the insulation boards are to be fitted so that they are flush with the outside surface of the timber studs (tight up against the pre-installed OSB or plywood sheathing), insulation boards must be cut and fitted in the spaces between the studs.
- Once the boards are fitted in place, nail treated softwood battens to the side of the studs, to provide a 'stop' to prevent the insulation boards from moving within the stud cavity.

- When utilising Kingspan Thermawall® TW55 between studwork with no insulated sheathing, a vapour control layer should be installed. This can be provided by vapour check plasterboard*, Kingspan Kooltherm® K118*, the use of a layer of polythene sheeting*, or by the application of two coats of Gyproc Drywall Sealer.
 - * With appropriate detailing at joints, penetrations and wall perimeters.
- In all cases, measure the distance between studs before cutting Kingspan Thermawall® TW55 to size, as spacings can vary.
- Ensure there is a tight fit between the boards and the adjoining studs and other timbers, and fill all gaps with expanding urethane sealant.
- Ensure that the boards are lightly butted, and continuity of insulation is maintained.
- The outer leaf of masonry may be constructed in the conventional manner, using appropriate wall ties to hold the two wall leaves together.

Timber frame wall with insulating sheathing

- Kingspan Thermawall® TW55 should be fixed to the external surface of the timber frame structure (outside of any breathable membrane, OSB or plywood sheathing), and restrained in accordance with the timber frame manufacturers recommendations. However, in the absence of other guidance please note the following.
- Ensure that the boards are lightly butted and continuity of insulation is maintained.
- Large headed galvanised clout nails may be used as temporary fixings prior to the insulation boards being tied into the masonry leaf with an appropriate timber frame wall tie.
- Always ensure that fixings are coincident with the underlying timber studs, head rails and sole plates.
- The outer leaf of masonry may be constructed in the conventional manner, using appropriate wall ties to hold the two wall leaves together.

Timber frame wall tie manufacturers

Ancon Building Products www.ancon.co.uk	+44 (0) 1142 755 224
Cullen www.cullen-bp.co.uk	+44 (0) 1592 771 132
Helifix Limited www.helifix.co.uk	+44 (0) 2087 355 222
MAK Fasteners www.makfasteners.com	+44 (0) 161 866 8164 +353 (0) 1 451 9900
Simpsons www.strongtie.co.uk	+44 (0) 1827 255 600

Steel frame wall with insulating sheathing

 Kingspan Thermawall® TW55 should be fixed to the outside of the steel frame construction, ensuring vertical board joints coincide with a vertical steelwork member.

Sitework

- Fixings should be in accordance with the steel frame manufacturer's recommendations.
- Ensure that the boards are lightly butted and continuity of insulation is maintained.
- Advice should be sought from the appropriate steel frame manufacturer, for recommendations on suitable wall tie specification. In the absence of any other guidance refer to:

Ancon Building Products www.ancon.co.uk

+44 (0) 1142 755 224

Internal dry lining with insulation between timber framework

- The timber framework, backed with strips of damp proof course (DPC), should be mechanically fixed to the masonry wall.
- The timbers should be deep enough to accommodate the required thickness of insulation and a 25 mm (min.) air space between the insulation and the masonry.
- To avoid insulation boards moving within the timber framework cavity, nail treated softwood battens to the side of the timber members to provide a 'stop'.
- This 'stop' should be positioned to allow the insulation boards to finish flush with the inner surface of the timbers.
- Measure the distance between timber members before cutting Kingspan Thermawall® TW55 as spacings can vary.
- Insulation boards may be temporarily held to the 'stop' battens with large headed clout nails.
- Ensure there is a tight fit between the boards and the adjoining timbers, and fill all gaps with expanding urethane sealant.
- The boards will be further restrained by the plasterboard / insulated plasterboard lining, fixed to the inside face of the timbers.
- To avoid air leakage, any penetrations through the insulation (electrical sockets, plumbing and wiring etc) should be sealed with flexible sealant or equivalent, or a combination of flexible polyurethane foam and flexible sealant or equivalent.
- Any remaining gaps between boards / sheets of insulation should be filled with flexible sealant or equivalent, or a combination of flexible polyurethane foam and flexible sealant or equivalent.
- When utilising Kingspan Thermawall® TW55 between timbers, a vapour control layer should be installed. This can be provided by vapour check plasterboard*, Kingspan Kooltherm® K118*, the use of a layer of polythene sheeting*, or by the application of two coats of Gyproc Drywall Sealer.
 - * With appropriate detailing at joints, penetrations and wall perimeters.

Inside studs / timbers layer of insulation

 Please refer to the literature for Kingspan Kooltherm® K118 for fixing instructions. This literature is available from the Kingspan Insulation Marketing Department or from the Kingspan Insulation website (see rear cover for details).

General

Cutting

- Cutting should be carried out either by using a fine toothed saw, or by scoring with a sharp knife, snapping the board over a straight edge and then cutting the facing on the other side.
- Ensure accurate trimming to achieve close butting joints and continuity of insulation.

Daily working practice

At the completion of each day's work, or whenever work is interrupted for extended periods of time, board edges and joints should be protected from inclement weather.

Availability

 Kingspan Thermawall® TW55 is available through specialist insulation distributors and selected builders' merchants throughout the UK.

Packaging and storage

- The polyethylene packaging of Kingspan Insulation products, which is recyclable, should not be considered adequate for outdoor protection.
- Ideally, boards should be stored inside a building. If, however, outside storage cannot be avoided, then the boards should be stacked clear of the ground and covered with an opaque polythene sheet or weatherproof tarpaulin. Boards that have been allowed to get wet should not be used.

Health and safety

- Kingspan Insulation products are chemically inert and safe to use.
- A Safety Information Data Sheet for this product is available from the Kingspan Insulation website www.kingspaninsulation.co.uk/safety.

Please note that the reflective surfaces on this product are designed to enhance its thermal performance. As such, they will reflect light as well as heat, including ultraviolet light. Therefore, if this product is being installed during very bright or sunny weather, it is advisable to wear UV protective sunglasses or goggles, and if the skin is exposed for a significant period of time, to protect the bare skin with a UV block sun cream.

The reflective facings used on this product can be slippery when wet. Therefore, it is recommended that any excess material should be contained to avoid a slip hazard.

Warning - do not stand on or otherwise support your weight on this product unless it is fully supported by a load bearing surface.

Product details

The facings

Kingspan Thermawall® TW55 is faced on both sides with a low emissivity composite foil, autohesively bonded to the insulation core during manufacture. This reflective, low emissivity surface improves the thermal resistance of any unventilated cavity adjacent to the board.

The core

The core of Kingspan Thermawall® TW55 is manufactured with Nilflam® technology, a high performance fibre-free rigid thermoset polyisocyanurate (PIR) insulant manufactured with a blowing agent that has zero Ozone Depletion Potential (ODP) and low Global Warming Potential (GWP).

Standards & approvals

Kingspan Thermawall® TW55 is manufactured to the highest standards in accordance with the requirements of BS EN 13165: 2012 + A2: 2016 (Thermal insulation products for buildings. Factory made rigid polyurethane foam (PU) products. Specification).

Kingspan Thermawall® TW55 is also manufactured to the highest standards under a management system certified to ISO 9001: 2015 (Quality Management System), ISO 14001: 2015 (Environmental Management System), ISO 45001: 2018 (Occupational Health and Safety Management System) and ISO 50001: 2018 (Energy Management System).

The use of Kingspan Thermawall® TW55 (in thicknesses of 20 - 140 mm) produced at Kingspan Insulation's Pembridge, Herefordshire and Selby, North Yorkshire manufacturing facilities is covered by BBA Certificate 14/5133.

Standard dimensions

Kingspan Thermawall® TW55 is available in the following standard size(s):

Nominal dimension		Availability
Length	(m)	2.4
Width	(m)	1.2
Insulant Thickness	(mm)	Refer to local distributor or Kingspan Insulation price list for current stock and non- stock sizes.

Compressive strength

The compressive strength of Kingspan Thermawall® TW55 typically exceeds 140 kPa at 10% compression, when tested to BS EN 826: 2013 (Thermal insulating products for building applications. Determination of compression behaviour).

Water vapour resistance

The product typically achieves a resistance far greater than 100 MNs/g, when tested in accordance with BS EN 12086: 2013 (Thermal insulating products for building applications. Determination of water vapour transmission properties).

Durability

If correctly installed, Kingspan Thermawall® TW55 can have an indefinite life. Its durability depends on the supporting structure and the conditions of its use.

Resistance to solvents, fungi & rodents

The insulation core is resistant to short-term contact with petrol and with most dilute acids, alkalis and mineral oils. However, it is recommended that any spills be cleaned off fully before the boards are installed. Ensure that safe methods of cleaning are used, as recommended by the suppliers of the spilt liquid. The insulation core is not resistant to some solvent-based adhesive systems, particularly those containing methyl ethyl ketone. Adhesives containing such solvents should not be used in association with this product. Damaged boards or boards that have been in contact with harsh solvents or acids should not be used.

The insulation core and facings used in the manufacture of Kingspan Thermawall® TW55 resist attack by mould and microbial growth, and do not provide any food value to vermin.

Product details

Fire performance

There are potential restrictions placed upon this product which vary dependant on building type, height, construction and location. For more information regarding the routes to compliance for meeting the fire safety requirements of the Building Regulations / Standards in Great Britain, refer to the relevant Technical Bulletins and links to Government websites at www.kingspaninsulation.co.uk/fireregulations.

For further guidance on the fire safety requirements of timber frame applications, please refer to 'Structural Timber Buildings Fire Safety in Use Guidance Volume 1 - Pattern Book Systems' and 'Structural Timber Buildings Fire Safety in Use Guidance Volume 2 - Cavity Barriers and Fire Stopping' by the Structural Timber Association.

Under System 4 AVCP, Kingspan Thermawall® TW55 has a Euroclass rating of F.

Further details of the fire performance of Kingspan Insulation products may be obtained from the Kingspan Insulation Technical Service Department (see rear cover).

Thermal properties

The λ -values and R-values detailed below are quoted in accordance with BS EN 13165: 2012 + A2: 2016 (Thermal insulation products for buildings. Factory made rigid polyurethane foam (PU) products. Specification).

Thermal conductivity

The boards achieve a thermal conductivity (λ -value) of 0.022 W/mK.

Thermal resistance

Thermal resistance (R-value) varies with thickness and is calculated by dividing the thickness of the board (expressed in metres) by its thermal conductivity. The resulting number is rounded down to the nearest 0.05 (m²K/W).

Insulant thickness (mm)	Thermal resistance (m²K/W)
20	0.90
25	1.10
30	1.35
40	1.80
50	2.25
60	2.70
70	3.15
75	3.40
80	3.60
90	4.05
100	4.50
110	5.00
120	5.45
125	5.65
130	5.90
140	6.35
150	6.80

NB Refer to local distributor or Kingspan Insulation price list for current stock and non-stock sizes.

About Kingspan Insulation

Company details

Kingspan Insulation Ltd is part of the Kingspan Group plc., one of Europe's leading construction product manufacturers. The Kingspan Group was formed in the late 1960s and is a publicly quoted group of companies headquartered in Kingscourt, County Cavan, Ireland.

Kingspan Insulation Ltd is a market leading manufacturer of premium and high performance rigid insulation products and insulated systems for building fabric and building services applications.

Products & solutions

Optimum, premium and high performance rigid insulation products for building fabric applications, including roofs, walls and floors.

- Kingspan OPTIM-R® optimum performance vacuum insulation panel (VIP) systems.
- Kingspan Kooltherm® premium performance phenolic insulation
- Kingspan Therma[™] high performance PIR insulation.
- K-Roc® rock mineral fibre insulation.
- Kingspan GreenGuard® extruded polystyrene insulation (XPS).
- Kingspan TEK® structural insulated panels (SIPs).
- Cavity closers PVC-U extrusions with an insulation core.
- Membranes for pitched roofs and walls.

Services

We are proud to offer one of the most advanced support services in the construction industry, designed to give fast and accurate advice no matter what your role is. Visit our website to access the following services.

- U-value calculations free, quick and easy U-value calculations with our U-value Calculator.
- Help and advice on your projects, including stockists, how to guides, regulatory guidance and e-learning.
- Building Information Modelling (BIM) download BIM objects for our products.
- Tapered roofing service Kingspan Insulation's tapered roofing systems come with a supporting design service to ensure the most cost-effective solution for a roof is identified.
- CPDs Kingspan Insulation offer a number of free CPD seminars for architects and specifiers covering a wide range of industry topics. CPDs can be booked or a range of online learning courses can be found online.

Planet Passionate

Planet Passionate is our 10-year group wide global sustainability strategy aims to impact on three big global issues: climate change, circularity and protection of our natural world.

The Planet Passionate strategy is made up of 12 ambitious targets, addressing the impact of Kingspan's business operations and manufacturing on the four key areas of energy, carbon, circularity and water, with commitments by 2030 to include:

- energy: powering 60% of all Kingspan operations directly from renewable energy with a minimum of 20% of this energy generated on manufacturing sites;
- carbon: achieving net zero carbon manufacturing and a 50% reduction in product CO₂ intensity from primary supply partners;
- circularity: upcycling of 1 billion PET bottles per annum into insulation products plus zero company waste to landfill across all sites; and
- water: harvesting 100 million litres of Kingspan's water usage from rainwater.

Contact details

Kingspan Insulation Ltd

Pembridge | Leominster Herefordshire | HR6 9LA

T: +44 (0) 1544 388 601 F: +44 (0) 1544 388 888

E: info@kingspaninsulation.co.uk www.kingspaninsulation.co.uk

For individual department contact details please visit www.kingspaninsulation.co.uk/contact

To check that you have the latest version of this brochure please visit www.kingspaninsulation.co.uk/downloads.

To access pre-existing product information or information relating to previously sold/discontinued products please email literature@kingspaninsulation.co.uk.

The information contained in this brochure is believed to be correct at the date of publication. Kingspan Insulation Limited ("Kingspan Insulation") reserves the right to alter or amend the product specifications without notice due to continuous improvement commitments. There may also be relevant changes between publications with regard to legislation, or other developments affecting the accuracy of the information contained in this brochure. Product thicknesses shown in this document should not be taken as being available ex-stack and reference should be made to the current Kingspan Insulation price-list or advice sought from Kingspan Insulation's Customer Service Department. The information, technical details and fixing instructions etc. included in this literature are given in good faith and apply to uses described. Kingspan Insulation does not accept responsibility for issues arising from using products in applications different from those described within this brochure or failure to correctly follow the information or instructions as described within this brochure. Recommendations for use should be verified with a suitable expert or professional for suitability and compliance with actual requirements, specifications and any applicable laws and regulations. For other applications or conditions of use, Kingspan Insulation offers a technical advisory service (see above for contact details), the advice of which should be sought for uses of Kingspan Insulation products that are not specifically described herein. Please check that your copy of this literature is current by contacting the Kingspan Insulation Marketing Department.

® Kingspan, Kingspan GreenGuard, Kooltherm, Nilflam, nilvent, OPTIM-R, TEK, Thermawall and the Lion Device are Registered Trademarks of the Kingspan Group plc in the UK, Ireland and other countries. All rights reserved.

TM Therma is a Trademark of the Kingspan Group plc.

Kingspan Insulation Ltd is not associated with, and its products have not necessarily been tested by, the GREENGUARD Environmental Institute.

Registered in England & Wales, No. 01882722. Registered Office: Pembridge, Leominster, Herefordshire HR6 9LA UK. VAT GB428602456.

